





M

A

east

8th Street

Proposed

Building Over 57 stories



New 4 story Building & parking lot

built in 2014


9th Street



W

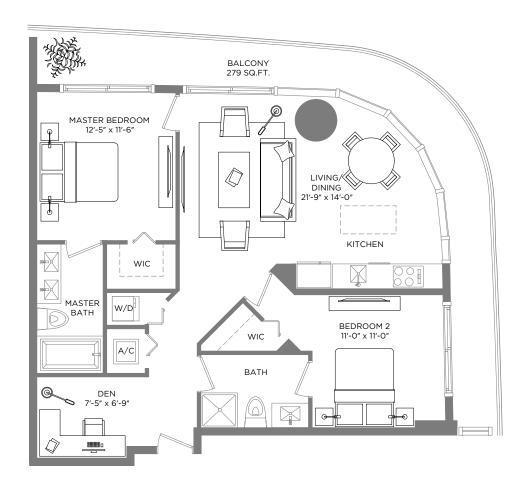
HEIGHTS SITE PLAN Brickell



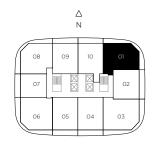


SK-01





2 BEDROOMS / 2 BATHS + DEN

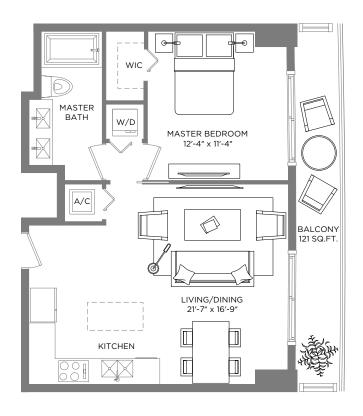


A/C INTERIOR AREA 1,040 SQ.FT. / 96.61 SQ.M. TERRACE AREA 279 SQ.FT. / 25.91 SQ.M. TOTAL RESIDENCE 1,319 SQ.FT. / 122.52 SQ.M.

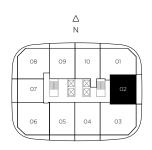
Each purchaser is advised that there are various methods for calculating the square footage of a Unit, and that depending on the method of calculation, the quoted square footage of a Unit in advertising materials may vary from the square footage of a Unit as stated or described in the Prospectus and the Declaration. The dimensions of the Unit shown in these floor plans have been calculated from the exterior boundaries of the exterior walls to the centerline of interior demissing walls, including common elements such as structural walls and other interior structural components of the building and in fact vary from the dimensions that would be determined by using the description and definition of the "Unit" set forth in the Prospectus and the Declaration. For your reference, the area of the Unit, determined in accordance with Unit boundaries as defined in the Prospectus and the Declaration is less than the square footage reflected here. The configuration and use of space or the floor plan design may vary from that in the Prospectus and Declaration because the Developer has reserved the right in the Prospectus to make design, dimension, specification, and plan changes at any time, in the Developer's discretion, without notice to Unit buyers. Note that measurements of rooms set forth on this floor plan are generally taken at the greatest points of each given room (as if the room were a perfect rectangle), without regard for any cutous. Accordingly, the area of the actual room will lypically be smaller than the product obtained by multiplying the stated length times width. All dimensions are approximate and may vary with actual construction, and all floor plans and development plans are subject to change. The furnishings and décor illustrated are not included with the purchase of the Unit. See Prospectus for additional information regarding what is offered with the Unit and the calculation of Unit square footage and dimensions.

^{**} Terrace configurations vary from floor to floor and may include cut-outs. For an accurate depiction of the terrace configuration, see Exhibit "2" to the Declaration.





1 BEDROOM / 1 BATH

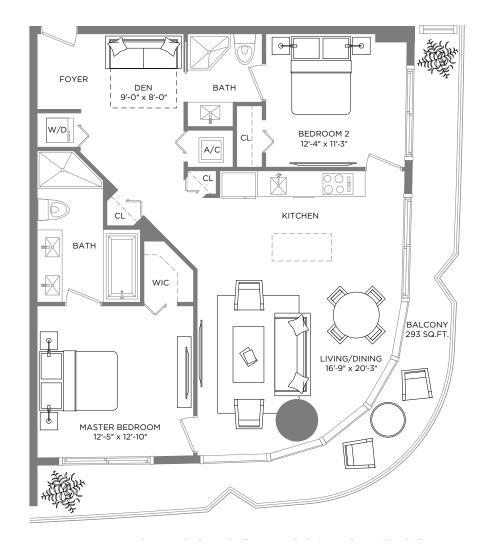


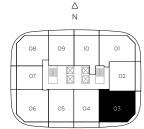
A/C INTERIOR AREA 682 SQ.FT. / 63.35 SQ.M. TERRACE AREA 121 SQ.FT. / 11.24 SQ.M. TOTAL RESIDENCE 803 SQ.FT. / 74.59 SQ.M.

Each purchaser is advised that there are various methods for calculating the square footage of a Unit, and that depending on the method of calculation, the quoted square footage of a Unit in advertising materials may vary from the square footage of a Unit as stated or described in the Prospectus and the Declaration. The dimensions of the Unit shown in these floor plans have been calculated from the exterior boundaries of the exterior walls to the centerline of interior demissing walls, including common elements such as structural walls and other interior structural components of the building and in fact vary from the dimensions that would be determined by using the description and definition of the "bin!" set forth in the Prospectus and the Declaration. For your reference, the area of the Unit, determined in accordance with Unit boundaries as defined in the Prospectus and the Declaration is less than the square footage reflected here. The configuration and use of space or the floor plan design may vary from that in the Prospectus and Declaration because the Developer has reserved the right in the Prospectus to make design, dimension, specification, and plan changes at any time, in the Developer's discretion, without notice to Unit buyers. Note that measurements of rooms set forth on this floor plan are generally taken at the greatest points of each given com (as if the room were a perfect rectangle), without regard for any cutouts. Accordingly, the area of the actual room will typically be smaller than the product obtained by multiplying the stated length times width. All dimensions are approximate and may vary with actual construction, and all floor plans and development plans are subject to change. The furnishings and descr illustrated are not included with the purchase of the Unit. See Prospectus for additional information regarding what is offered with the Unit and the calculation of Unit square footage and dimensions.

^{**} Terrace configurations vary from floor to floor and may include cut-outs. For an accurate depiction of the terrace configuration, see Exhibit "2" to the Declaration.







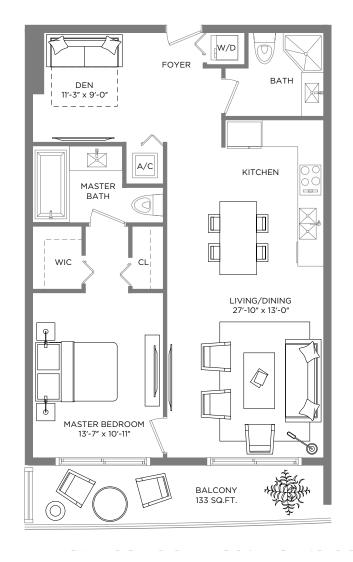
2 BEDROOMS / 2 BATHS + DEN

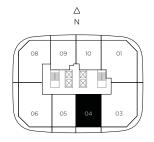
A/C INTERIOR AREA 1,140 SQ.FT. / 105.90 SQ.M. TERRACE AREA 293 SQ.FT. / 27.22 SQ.M. TOTAL RESIDENCE 1,433 SQ.FT. / 133.12 SQ.M.

Each purchaser is advised that there are various methods for calculating the square footage of a Unit as stated or described in the Prospectus and the Declaration. The dimensions of the Unit shown in these floor plans have been calculated from the exterior boundaries of the exterior walls to the centerline of interior demissing walls, including common elements such as structural walls and other interior structural components of the building and in fact vary from the dimensions that would be determined by using the description and definition of the "Unit" set forth in the Prospectus and the Declaration. For your reference, the area of the Unit, determined in accordance with Unit boundaries as defined in the Prospectus and the Declaration is less than the square footage reflected here. The configuration and use of space or the floor plan design may vary from that in the Prospectus or make design, dimensions, specification, and plan changes at any fime, in the Developer's discretion, which was the Developer's discretion to reserved the right in the Prospectus to make design, dimension, specification, and plan changes at any fime, in the Developer's discretion to regard for any control of the actual common that is floor plan are generally taken at the greatest points of each given room (as if the room were a perfect rectangle), without regard for any control of the prospectus or make design, dimensions, and development plans are subject to change. The furnishings and development plans are subject to change. The furnishings and development plans are subject to change. The furnishings and development plans are subject to change. The furnishings and development plans are subject to change. The furnishings and development plans are subject to change. The furnishings and development plans are subject to change. The furnishings and development plans are subject to change. The furnishings and development plans are subject to change. The furnishings and development plans are subject to change. The furnishings and developme

^{**} Terrace configurations vary from floor to floor and may include cut-outs. For an accurate depiction of the terrace configuration, see Exhibit "2" to the Declaration.







RESIDENCE 3904/4004/4104/4204

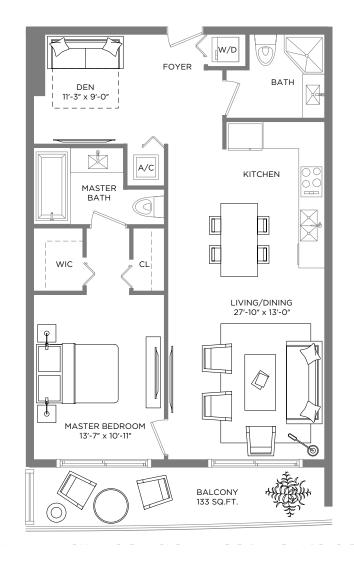
1 BEDROOM / 2 BATHS + DEN

A/C INTERIOR AREA 962 SQ.FT. / 89.37 SQ.M. TERRACE AREA 133 SQ.FT. / 12.35 SQ.M. TOTAL RESIDENCE 1,095 SQ.FT. / 101.72 SQ.M.

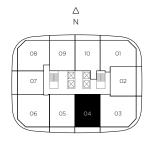
Each purchaser is advised that there are various methods for calculating the square footage of a Unit as stated or described in the Prospectus and the Declaration. The dimensions of the Unit shown in these floor plans have been calculated from the exterior boundaries of the exterior walls to the centerline of interior demissing walls, including common elements such as structural valls and other interior structural components of the building and in fact vary from the dimensions that would be determined by using the description and definition of the "Unit" set furth in the Prospectus and the Declaration. For your reference, the area of the Unit, determined in accordance with Unit boundaries as defined in the Prospectus and the Declaration is less than the square footage reflected here. The configuration and use of space or the floor plan design may vary from that in the Prospectus and the Declaration in the Prospectus and the Declaration is less than the square footage of a Unit as stated or described in the Prospectus and the Declaration is the certain plan and the Declaration is the certain plan and the Declaration in the Prospectus and the Declaration is the certain plan and the Declaration is the prospectus of the Unit, determined in accordance with Unit because the Developer than the square footage of a Unit as stated or described in the Prospectus and the Declaration is the certain plan and the Declaration is the certain plan and the Declaration in the Prospectus or make design, dimension, specification, and plan changes at any time, in the Developer's discertion in the Prospectus or make design, dimension, specification, and plan changes at any time, in the Developer's discertion in the Prospectus for the Developer's discertion in the Prospectus or the Developer's discertion in the Prospectus or the Developer's discertion in the Prospectus or the Developer's discertion in the Prospectus for the Developer's discertion in the Prospectus or the Developer's discertion in the Prospectus or the Developer's disce

^{**} Terrace configurations vary from floor to floor and may include cut-outs. For an accurate depiction of the terrace configuration, see Exhibit "2" to the Declaration.





1 BEDROOM / 2 BATHS + DEN

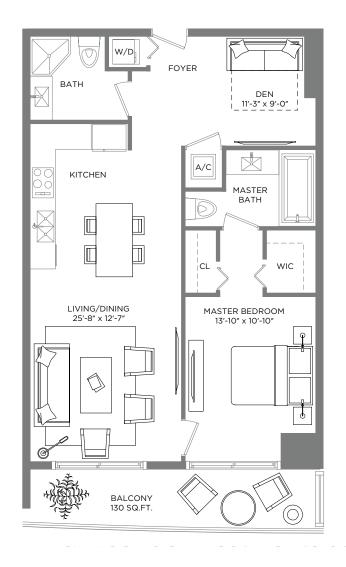


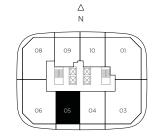
A/C INTERIOR AREA 962 SQ.FT. / 89.37 SQ.M. TERRACE AREA 133 SQ.FT. / 12.35 SQ.M. TOTAL RESIDENCE 1,095 SQ.FT. / 101.72 SQ.M.

Each purchaser is advised that there are various methods for calculating the square footage of a Unit as stated or described in the Prospectus and the Declaration. The dimensions of the Unit shown in these floor plans have been calculated from the exterior boundaries of the exterior walls to the centerline of interior demissing walls, including common elements such as structural valls and other interior structural components of the building and in fact vary from the dimensions that would be determined by using the description and definition of the "Unit" set furth in the Prospectus and the Declaration in Eact vary from the dimensions that would be determined by using the description and definition of the "Unit" set furth in the Prospectus and the Declaration in Eact vary from the dimensions that would be determined by using the description and definition of the "Unit" set furth in the Prospectus and the Declaration in Eact vary from the dimensions that would be determined by using the description and definition of the "Unit" set furth in the Prospectus and the Declaration in Eact vary from the dimensions that would be determined by using the description and definition of the "Unit" set furth in the Prospectus and the Declaration in Eact vary from the dimensions that would be determined by using the description and definition of the "Unit" set furth in the Prospectus and the Declaration in the Prospectus and the Declaration in the Prospectus of the building and in Eact vary from the dimensions, that would be determined by using the description and definition of the "Unit" set furth in the Prospectus of the building and in Eact vary from the dimensions, and the Declaration in the Prospectus of the building and in Eact vary from the dimensions, set furth in the Prospectus of the building and in Eact vary from the dimensions, set furth in the Prospectus of the building and in Eact vary from the dimensions, set furth in the Prospectus of the building and in Eact vary from the dimensions, set furth in the Prospectus

^{**} Terrace configurations vary from floor to floor and may include cut-outs. For an accurate depiction of the terrace configuration, see Exhibit "2" to the Declaration.







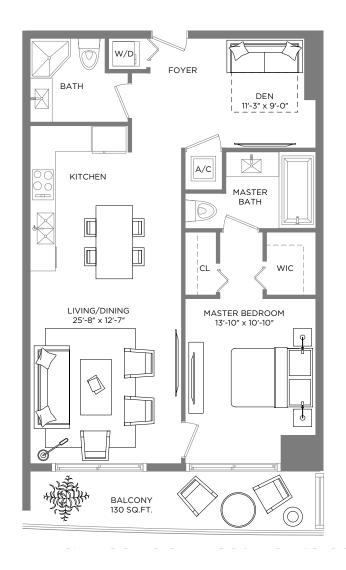
RESIDENCE 3905/4005/4105/4205

1 BEDROOM / 2 BATHS + DEN

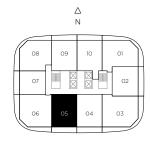
A/C INTERIOR AREA 944 SQ.FT. / 87.70 SQ.M. TERRACE AREA 130 SQ.FT. / 12.07 SQ.M. TOTAL RESIDENCE 1,074 SQ.FT. / 99.77 SQ.M.

^{**} Terrace configurations vary from floor to floor and may include cut-outs. For an accurate depiction of the terrace configuration, see Exhibit "2" to the Declaration.





1 BEDROOM / 2 BATHS + DEN

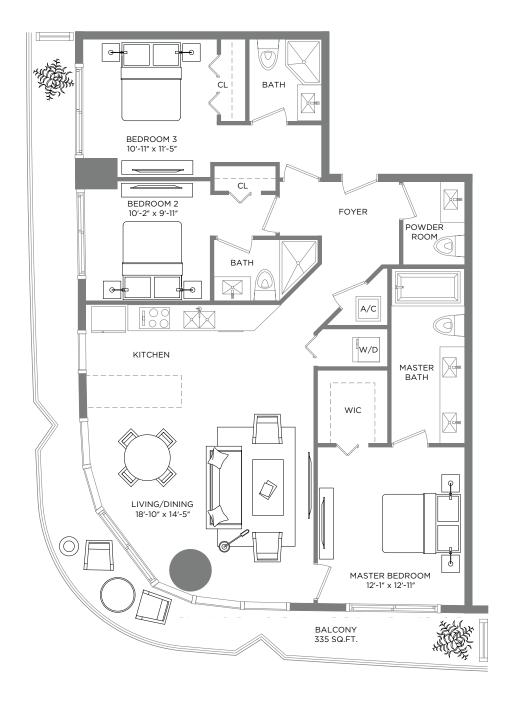


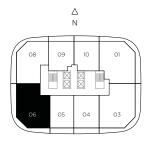
A/C INTERIOR AREA 944 SQ.FT. / 87.70 SQ.M. TERRACE AREA 130 SQ.FT. / 12.07 SQ.M. TOTAL RESIDENCE 1,074 SQ.FT. / 99.77 SQ.M.

Each purchaser is advised that there are various methods for calculating the square footage of a Unit, and that depending on the method of calculation, the quoted square footage of a Unit in advertising materials may vary from the square footage of a Unit as stated or described in the Prospectus and the Declaration. The dimensions of the Unit shown in these floor plans have been calculated from the exterior boundaries of the exterior walls to the centerine of Interior demising walls, including common elements such as structural components of the building and in fact vary from the dimensions that would be determined by using the description and definition of the "Unit" set forth in the Prospectus and the Declaration. For your reference, the area of the Unit, determined in accordance with Unit boundaries as defined in the Prospectus and the Declaration is less than the square footage reflected here. The configuration and use of space or the floor plan design may vary from the dimensions that in the Prospectus and the Declaration is the Configuration and use of space or the floor plan are generally taken at the greatest points of each given room (as if the room were a perfect rectangle), without regard for any other than the square footage of the configuration and use of space or the floor plan are generally taken at the greatest points of each given room (as if the room were a perfect rectangle), without regard for any other than the accordance of the calculation of Unit square footage of the Unit. See Prospectus for additional information regarding what is offered with the Unit and the calculation of Unit square footage and dimensions.

^{**} Terrace configurations vary from floor to floor and may include cut-outs. For an accurate depiction of the terrace configuration, see Exhibit "2" to the Declaration.







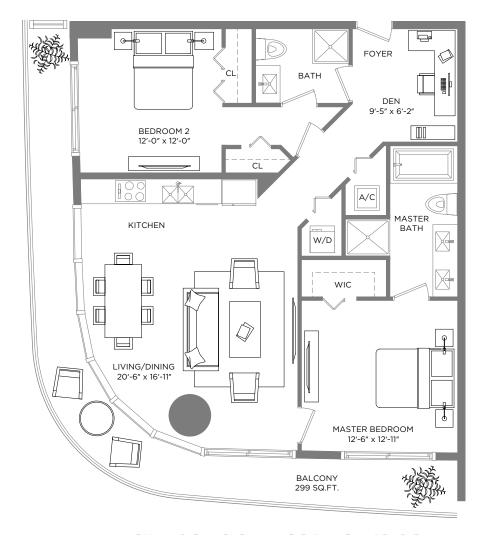
RESIDENCE 3906/4006/4106/4206/4306/4406

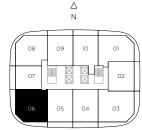
3 BEDROOMS / 3 1/2 BATHS

A/C INTERIOR AREA 1,426 SQ.FT. / 132.47 SQ.M. TERRACE AREA 335 SQ.FT. / 31.12 SQ.M. TOTAL RESIDENCE 1,761 SQ.FT. / 163.59 SQ.M.

^{**} Terrace configurations vary from floor to floor and may include cut-outs. For an accurate depiction of the terrace configuration, see Exhibit "2" to the Declaration.







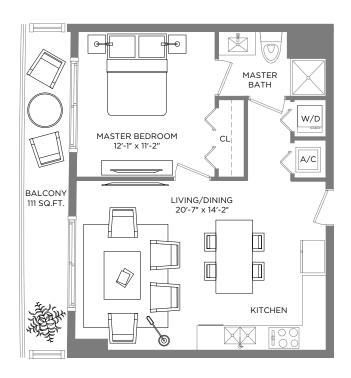
2 BEDROOMS / 2 BATHS + DEN

A/C INTERIOR AREA 1,168 SQ.FT. / 108.51 SQ.M. TERRACE AREA 299 SQ.FT. / 27.77 SQ.M. TOTAL RESIDENCE 1,467 SQ.FT. / 136.28 SQ.M.

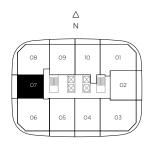
Each purchaser is advised that there are various methods for calculating the square footage of a Unit as stated or described in the Prospectus and the Declaration. The dimensions of the Unit shown in these floor plans have been calculated from the exterior boundaries of the exterior walls to the centerline of interior demissing walls, including common elements such as structural valls and other interior structural components of the building and in fact vary from the dimensions that would be determined by using the description and definition of the "Unit" set furth in the Prospectus and the Declaration in Eact vary from the dimensions that would be determined by using the description and definition of the "Unit" set furth in the Prospectus and the Declaration in Eact vary from the dimensions that would be determined by using the description and definition of the "Unit" set furth in the Prospectus and the Declaration in Eact vary from the dimensions that would be determined by using the description and definition of the "Unit" set furth in the Prospectus and the Declaration in Eact vary from the dimensions that would be determined by using the description and definition of the "Unit" set furth in the Prospectus and the Declaration in Eact vary from the dimensions that would be determined by using the description and definition of the "Unit" set furth in the Prospectus and the Declaration in the Prospectus and the Declaration in the Prospectus of the building and in Eact vary from the dimensions, that would be determined by using the description and definition of the "Unit" set furth in the Prospectus of the building and in Eact vary from the dimensions, and the Declaration in the Prospectus of the building and in Eact vary from the dimensions, set furth in the Prospectus of the building and in Eact vary from the dimensions, set furth in the Prospectus of the building and in Eact vary from the dimensions, set furth in the Prospectus of the building and in Eact vary from the dimensions, set furth in the Prospectus

^{**} Terrace configurations vary from floor to floor and may include cut-outs. For an accurate depiction of the terrace configuration, see Exhibit "2" to the Declaration.





1 BEDROOM / 1 BATH

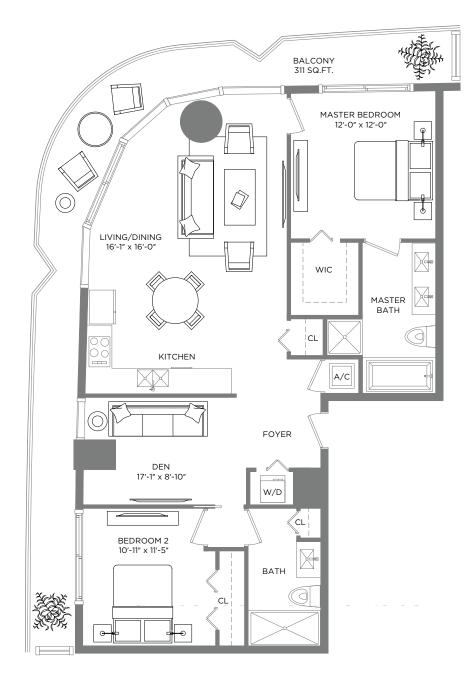


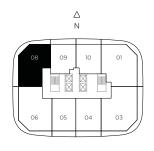
A/C INTERIOR AREA 592 SQ.FT. / 54.99 SQ.M. TERRACE AREA 111 SQ.FT. / 10.31 SQ.M. TOTAL RESIDENCE 703 SQ.FT. / 65.30 SQ.M.

Each purchaser is advised that there are various methods for calculating the square footage of a Unit, and that depending on the method of calculation, the quoted square footage of a Unit in advertising materials may vary from the square footage of a Unit as stated or described in the Prospectus and the Declaration. The dimensions of the Unit shown in these floor plans have been calculated from the exterior boundaries of the exterior walls to the centerline of interior demissing walls, including common elements such as structural walls and other interior structural components of the building and in fact vary from the dimensions that would be determined by using the description and definition of the "bin!" set forth in the Prospectus and the Declaration. For your reference, the area of the Unit, determined in accordance with Unit boundaries as defined in the Prospectus and the Declaration is less than the square footage reflected here. The configuration and use of space or the floor plan design may vary from that in the Prospectus and Declaration because the Developer has reserved the right in the Prospectus to make design, dimension, specification, and plan changes at any time, in the Developer's discretion, without notice to Unit buyers. Note that measurements of rooms set forth on this floor plan are generally taken at the greatest points of each given com (as if the room were a perfect rectangle), without regard for any cutouts. Accordingly, the area of the actual room will typically be smaller than the product obtained by multiplying the stated length times width. All dimensions are approximate and may vary with actual construction, and all floor plans and development plans are subject to change. The furnishings and descr illustrated are not included with the purchase of the Unit. See Prospectus for additional information regarding what is offered with the Unit and the calculation of Unit square footage and dimensions.

^{**} Terrace configurations vary from floor to floor and may include cut-outs. For an accurate depiction of the terrace configuration, see Exhibit "2" to the Declaration.







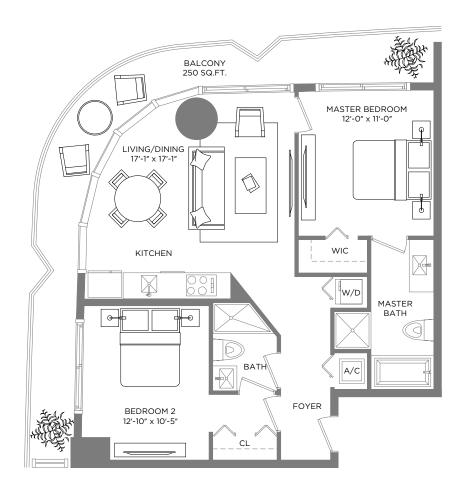
RESIDENCE 3908/4008

2 BEDROOMS / 2 BATHS + DEN

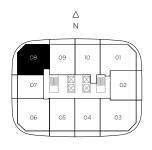
A/C INTERIOR AREA 1,212 SQ.FT. / 112.59 SQ.M. TERRACE AREA 311 SQ.FT. / 28.89 SQ.M. TOTAL RESIDENCE 1,523 SQ.FT. / 141.48 SQ.M.

^{**} Terrace configurations vary from floor to floor and may include cut-outs. For an accurate depiction of the terrace configuration, see Exhibit "2" to the Declaration.





2 BEDROOMS / 2 BATHS

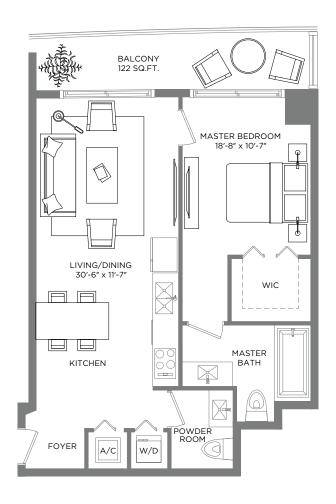


A/C INTERIOR AREA 900 SQ.FT. / 83.61 SQ.M. TERRACE AREA 250 SQ.FT. / 23.22 SQ.M. TOTAL RESIDENCE 1,150 SQ.FT. / 106.83 SQ.M.

Each purchaser is advised that there are various methods for calculating the square footage of a Unit as stated or described in the Prospectus and the Declaration. The dimensions of the Unit shown in these floor plans have been calculated from the exterior boundaries of the exterior walls to the centerline of interior demissing walls, including common elements such as structural valls and other interior structural components of the building and in fact vary from the dimensions that would be determined by using the description and definition of the "Unit" set furth in the Prospectus and the Declaration in Eact vary from the dimensions that would be determined by using the description and definition of the "Unit" set furth in the Prospectus and the Declaration in Eact vary from the dimensions that would be determined by using the description and definition of the "Unit" set furth in the Prospectus and the Declaration in Eact vary from the dimensions that would be determined by using the description and definition of the "Unit" set furth in the Prospectus and the Declaration in Eact vary from the dimensions that would be determined by using the description and definition of the "Unit" set furth in the Prospectus and the Declaration in Eact vary from the dimensions that would be determined by using the description and definition of the "Unit" set furth in the Prospectus and the Declaration in the Prospectus and the Declaration in the Prospectus of the building and in Eact vary from the dimensions, that would be determined by using the description and definition of the "Unit" set furth in the Prospectus of the building and in Eact vary from the dimensions, and the Declaration in the Prospectus of the building and in Eact vary from the dimensions, set furth in the Prospectus of the building and in Eact vary from the dimensions, set furth in the Prospectus of the building and in Eact vary from the dimensions, set furth in the Prospectus of the building and in Eact vary from the dimensions, set furth in the Prospectus

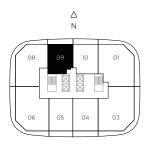
^{**} Terrace configurations vary from floor to floor and may include cut-outs. For an accurate depiction of the terrace configuration, see Exhibit "2" to the Declaration.





RESIDENCE 3909/4009/4109/4209

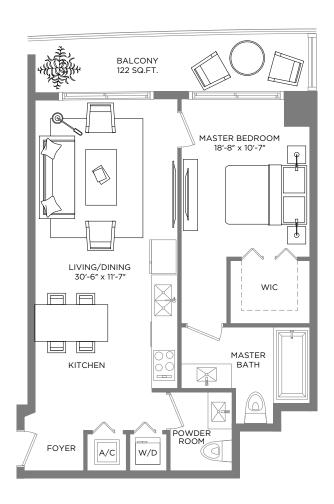
1 BEDROOM / 11/2 BATHS



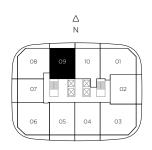
A/C INTERIOR AREA 796 SQ.FT. / 73.95 SQ.M. TERRACE AREA 122 SQ.FT. / 11.33 SQ.M. TOTAL RESIDENCE 818 SQ.FT. / 85.28 SQ.M.

^{**} Terrace configurations vary from floor to floor and may include cut-outs. For an accurate depiction of the terrace configuration, see Exhibit "2" to the Declaration.





1 BEDROOM / 11/2 BATHS

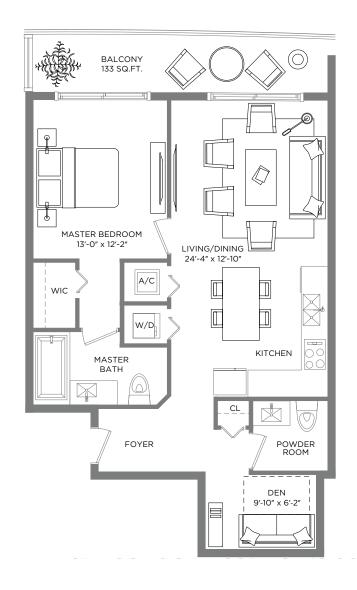


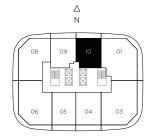
A/C INTERIOR AREA 793 SQ.FT. / 73.67 SQ.M. TERRACE AREA 122 SQ.FT. / 11.33 SQ.M. TOTAL RESIDENCE 915 SQ.FT. / 85 SQ.M.

Each purchaser is advised that there are various methods for calculating the square footage of a Unit as stated or described in the Prospectus and the Declaration. The dimensions of the Unit shown in these floor plans have been calculated from the exterior boundaries of the exterior walls to the centerline of interior demissing walls, including common elements such as structural walls and other interior structural components of the building and in fact vary from the dimensions that would be determined by using the description and definition of the "Unit" set forth in the Prospectus and the Declaration. For your reference, the area of the Unit, determined in accordance with Unit boundaries as defined in the Prospectus and the Declaration is less than the square footage reflected here. The configuration and use of space or the floor plan design may vary from that in the Prospectus or make design, dimensions, specification, and plan changes at any fime, in the Developer's discretion, which was the Developer's discretion to reserved the right in the Prospectus to make design, dimension, specification, and plan changes at any fime, in the Developer's discretion to regard for any control of the actual common that is floor plan are generally taken at the greatest points of each given room (as if the room were a perfect rectangle), without regard for any control of the prospectus or make design, dimensions, and development plans are subject to change. The furnishings and development plans are subject to change. The furnishings and development plans are subject to change. The furnishings and development plans are subject to change. The furnishings and development plans are subject to change. The furnishings and development plans are subject to change. The furnishings and development plans are subject to change. The furnishings and development plans are subject to change. The furnishings and development plans are subject to change. The furnishings and development plans are subject to change. The furnishings and developme

^{**} Terrace configurations vary from floor to floor and may include cut-outs. For an accurate depiction of the terrace configuration, see Exhibit "2" to the Declaration.







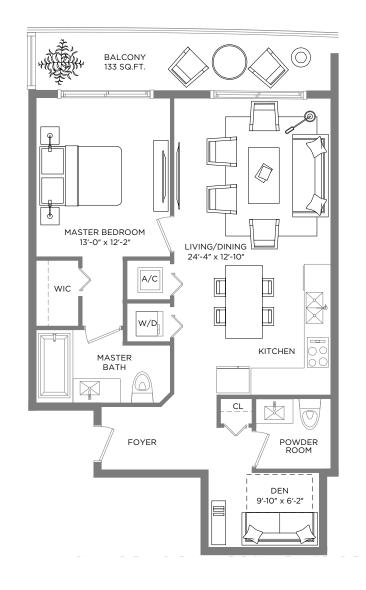
RESIDENCE 3910/4010/4110/4210

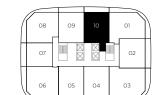
1 BEDROOM / 11/2 BATHS + DEN

A/C INTERIOR AREA 903 SQ.FT. / 83.89 SQ.M. TERRACE AREA 133 SQ.FT. / 12.35 SQ.M. TOTAL RESIDENCE 1,036 SQ.FT. / 96.24 SQ.M.

^{**} Terrace configurations vary from floor to floor and may include cut-outs. For an accurate depiction of the terrace configuration, see Exhibit "2" to the Declaration.







Δ N

RESIDENCE 10

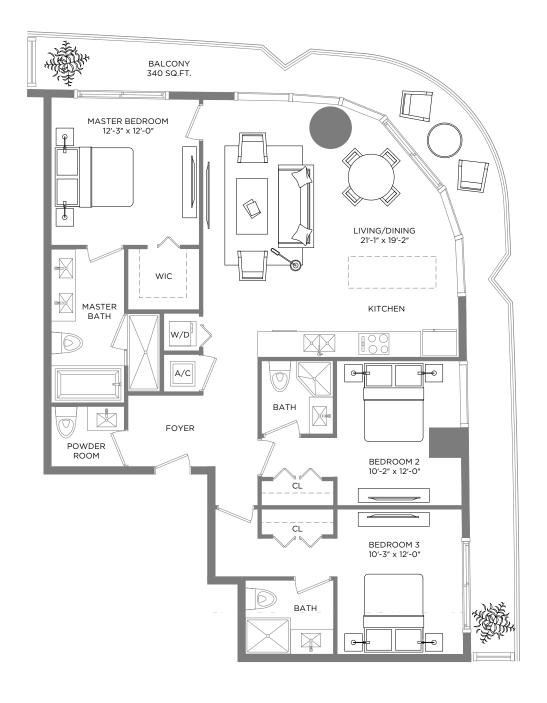
1 BEDROOM / 11/2 BATHS + DEN

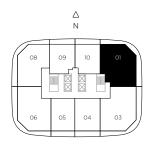
A/C INTERIOR AREA 904 SQ.FT. / 83.98 SQ.M. TERRACE AREA 133 SQ.FT. / 12.35 SQ.M. TOTAL RESIDENCE 1,037 SQ.FT. / 96.33 SQ.M.

Each purchaser is advised that there are various methods for calculating the square footage of a Unit as stated or described in the Prospectus and the Declaration. The dimensions of the Unit shown in these floor plans have been calculated from the exterior boundaries of the exterior walls to the centerline of interior demissing walls, including common elements such as structural valls and other interior structural components of the building and in fact vary from the dimensions that would be determined by using the description and definition of the "Unit" set furth in the Prospectus and the Declaration in Eact vary from the dimensions that would be determined by using the description and definition of the "Unit" set furth in the Prospectus and the Declaration in Eact vary from the dimensions that would be determined by using the description and definition of the "Unit" set furth in the Prospectus and the Declaration in Eact vary from the dimensions that would be determined by using the description and definition of the "Unit" set furth in the Prospectus and the Declaration in Eact vary from the dimensions that would be determined by using the description and definition of the "Unit" set furth in the Prospectus and the Declaration in Eact vary from the dimensions that would be determined by using the description and definition of the "Unit" set furth in the Prospectus and the Declaration in the Prospectus and the Declaration in the Prospectus of the building and in Eact vary from the dimensions, that would be determined by using the description and definition of the "Unit" set furth in the Prospectus of the building and in Eact vary from the dimensions, and the Declaration in the Prospectus of the building and in Eact vary from the dimensions, set furth in the Prospectus of the building and in Eact vary from the dimensions, set furth in the Prospectus of the building and in Eact vary from the dimensions, set furth in the Prospectus of the building and in Eact vary from the dimensions, set furth in the Prospectus

^{**} Terrace configurations vary from floor to floor and may include cut-outs. For an accurate depiction of the terrace configuration, see Exhibit "2" to the Declaration.







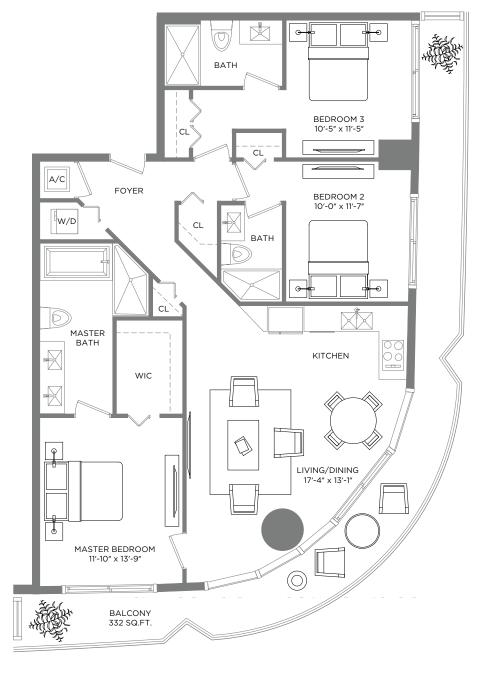
3 BEDROOMS / 3 1/2 BATHS

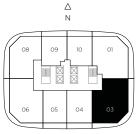
A/C INTERIOR AREA 1,443 SQ.FT. / 134.05 SQ.M. TERRACE AREA 340 SQ.FT. / 31.58 SQ.M. TOTAL RESIDENCE 1,783 SQ.FT. / 165.63 SQ.M.

Each purchaser is advised that there are various methods for calculating the square footage of a Unit as stated or described in the Prospectus and the Declaration. The dimensions of the Unit shown in these floor plans have been calculated from the exterior boundaries of the exterior walls to the centerline of interior demissing walls, including common elements such as structural walls and other interior structural components of the building and in fact vary from the dimensions that would be determined by using the description and definition of the "Unit" set forth in the Prospectus and the Declaration. For your reference, the area of the Unit, determined in accordance with Unit boundaries as defined in the Prospectus and the Declaration is less than the square footage reflected here. The configuration and use of space or the floor plan design may vary from that in the Prospectus or make design, dimensions, specification, and plan changes at any firme, in the Developer's discretion, which was the Developer's discretion to reserved the right in the Prospectus to make design, dimension, specification, and plan changes at any firme, in the Developer's discretion to regard for any control of the area of the actual room will typically be smaller than the product obtained by multiplying the stated ength times width. All dimensions are approximate and may vary with actual construction, and all floor plans and development plans are subject to change. The furnishings and décor illustrated are not included with the purchases of the Unit. See Prospectus for additional information regarding what is offered with the Unit and the calculation of Unit square footage of a Unit as stated or described in the square footage of a Unit as stated or described in the purchase of the Unit. See

^{**} Terrace configurations vary from floor to floor and may include cut-outs. For an accurate depiction of the terrace configuration, see Exhibit "2" to the Declaration.





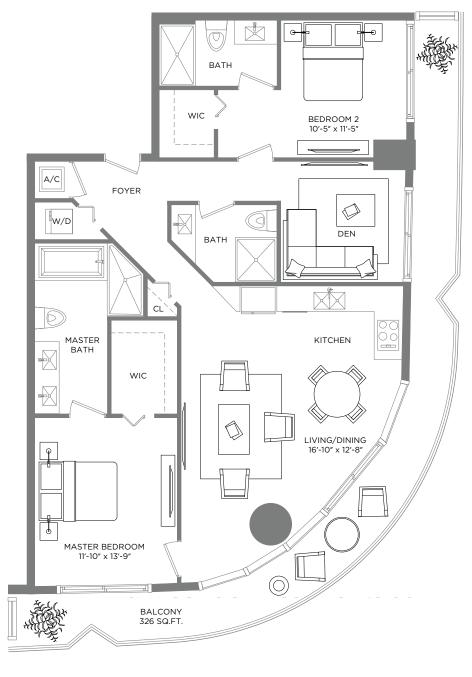


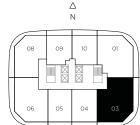
3 BEDROOMS / 3 BATHS

A/C INTERIOR AREA 1,356 SQ.FT. / 125.97 SQ.M. TERRACE AREA 332 SQ.FT. / 30.84 SQ.M. TOTAL RESIDENCE 1,688 SQ.FT. / 156.81 SQ.M.

^{**} Terrace configurations vary from floor to floor and may include cut-outs. For an accurate depiction of the terrace configuration, see Exhibit "2" to the Declaration.





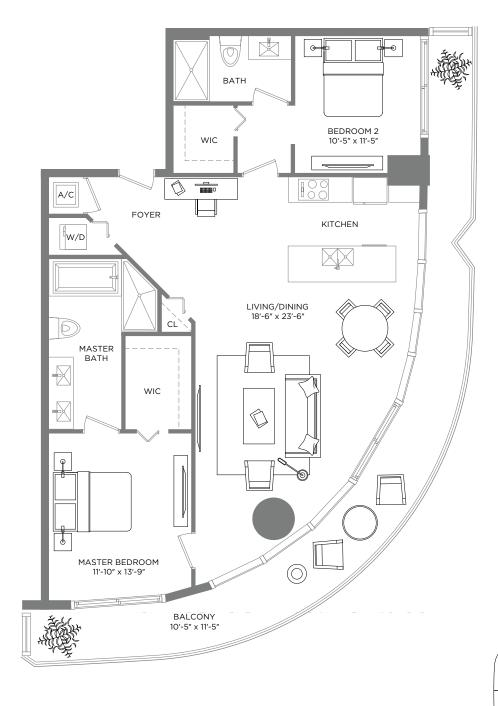


2 BEDROOMS / 3 BATHS + DEN

A/C INTERIOR AREA 1,340 SQ.FT. / 124.49 SQ.M. TERRACE AREA 326 SQ.FT. / 30.28 SQ.M. TOTAL RESIDENCE 1,666 SQ.FT. / 154.77 SQ.M.

^{**} Terrace configurations vary from floor to floor and may include cut-outs. For an accurate depiction of the terrace configuration, see Exhibit "2" to the Declaration.







2 BEDROOMS / 2 BATHS

A/C INTERIOR AREA 1,299 SQ.FT. / 120.68 SQ.M. TERRACE AREA 343 SQ.FT. / 31.86 SQ.M. TOTAL RESIDENCE 1,642 SQ.FT. / 152.54 SQ.M.

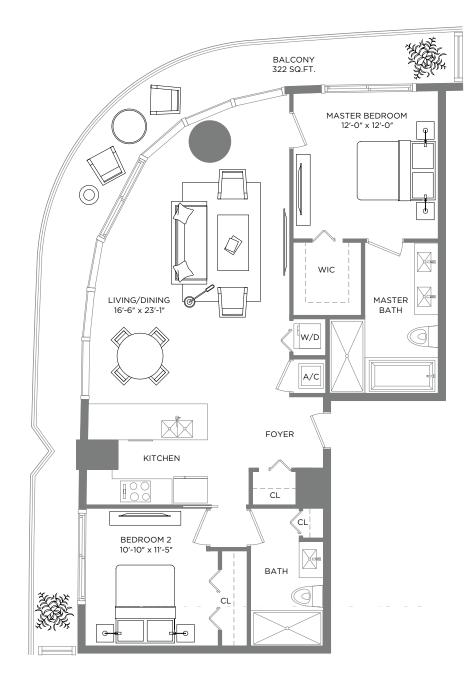
Each purchaser is advised that there are various methods for calculating the square footage of a Unit as stated or described in the Prospectus and the Declaration. The dimensions of the Unit shown in these floor plans have been calculated from the exterior boundaries of the exterior walls to the centerline of interior demissing walls, including common elements such as structural valls and other interior structural components of the building and in fact vary from the dimensions that would be determined by using the description and definition of the "Unit" set furth in the Prospectus and the Declaration. For your reference, the area of the Unit, determined in accordance with Unit boundaries as defined in the Prospectus and the Declaration is less than the square footage reflected here. The configuration and use of space or the floor plan design may vary from that in the Prospectus and the Declaration in the Prospectus and the Declaration is less than the square footage of a Unit as stated or described in the Prospectus and the Declaration is the certain plan and the Declaration in the Prospectus and the Declaration is the certain plan and the Declaration in the Prospectus and the Declaration is the certain plan and the Declaration is the prospectus of the Unit, determined in accordance with Unit and the Declaration in the Prospectus of the Unit. See the Prospectus of the Unit and the Declaration in the Prospectus of the Unit and the Declaration in the Prospectus of the Unit and the Declaration in the Prospectus of the Unit and the Declaration in the Prospectus of the Unit and the Declaration in the Prospectus of the Unit and the Declaration in the Prospectus of the Unit and the Declaration in the Prospectus of the Unit and the Declaration in the Prospectus of the Unit and the Declaration in the Prospectus of the Unit and the Declaration in the Prospectus of the Unit and the Declaration in the Prospectus of the Unit and the Declaration in the Prospectus of the Unit and the Declaration in the Prospectus of the Unit


Δ

Ν

^{**} Terrace configurations vary from floor to floor and may include cut-outs. For an accurate depiction of the terrace configuration, see Exhibit "2" to the Declaration.







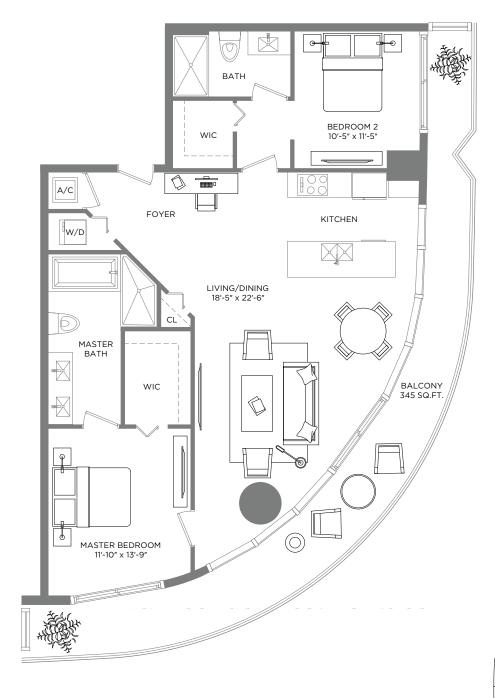
2 BEDROOMS / 2 BATHS

A/C INTERIOR AREA 1,174 SQ.FT. / 109.06 SQ.M. TERRACE AREA 322 SQ.FT. / 29.91 SQ.M. TOTAL RESIDENCE 1,496 SQ.FT. / 138.97 SQ.M.

Each purchaser is advised that there are various methods for calculating the square footage of a Unit, and that depending on the method of calculation, the quoted square footage of a Unit in advertising materials may vary from the square footage of a Unit as stated or described in the Prospectus and the Declaration. The dimensions of the Unit in advertising materials may vary from the square footage of a Unit as stated or described in the Prospectus and the Declaration in the vary from the dimensions that would be determined by using the description and definition of the "Unit" set furth in the Prospectus and the Declaration in Eact vary from the dimensions that would be determined by using the description and definition of the "Unit" set furth in the Prospectus and the Declaration is for your reference, the area of the Unit, determined in accordance with Unit boundaries as defined in the Prospectus and the Declaration is less than the square footage of a Unit as stated or described in the Prospectus and the Declaration is the Compliance of the Unit of the U

^{**} Terrace configurations vary from floor to floor and may include cut-outs. For an accurate depiction of the terrace configuration, see Exhibit "2" to the Declaration.







2 BEDROOMS / 2 BATHS

A/C INTERIOR AREA 1,253 SQ.FT. / 116.40 SQ.M. TERRACE AREA 345 SQ.FT. / 32.05 SQ.M. TOTAL RESIDENCE 1,598 SQ.FT. / 148.45 SQ.M.

Each purchaser is advised that there are various methods for calculating the square footage of a Unit as stated or described in the Prospectus and the Declaration. The dimensions of the Unit shown in these floor plans have been calculated from the exterior boundaries of the exterior walls to the centerline of interior demissing walls, including common elements such as structural valls and other interior structural components of the building and in fact vary from the dimensions that would be determined by using the description and definition of the "Unit" set furth in the Prospectus and the Declaration. For your reference, the area of the Unit, determined in accordance with Unit boundaries as defined in the Prospectus and the Declaration is less than the square footage reflected here. The configuration and use of space or the floor plan design may vary from that in the Prospectus and the Declaration in the Prospectus and the Declaration is less than the square footage of a Unit as stated or described in the Prospectus and the Declaration is the certain plan and the Declaration in the Prospectus and the Declaration is the certain plan and the Declaration in the Prospectus and the Declaration is the certain plan and the Declaration is the prospectus of the Unit, determined in accordance with Unit and the Declaration in the Prospectus of the Unit. See the Prospectus of the Unit and the Declaration in the Prospectus of the Unit and the Declaration in the Prospectus of the Unit and the Declaration in the Prospectus of the Unit and the Declaration in the Prospectus of the Unit and the Declaration in the Prospectus of the Unit and the Declaration in the Prospectus of the Unit and the Declaration in the Prospectus of the Unit and the Declaration in the Prospectus of the Unit and the Declaration in the Prospectus of the Unit and the Declaration in the Prospectus of the Unit and the Declaration in the Prospectus of the Unit and the Declaration in the Prospectus of the Unit and the Declaration in the Prospectus of the Unit

Δ N

09

^{**} Terrace configurations vary from floor to floor and may include cut-outs. For an accurate depiction of the terrace configuration, see Exhibit "2" to the Declaration.





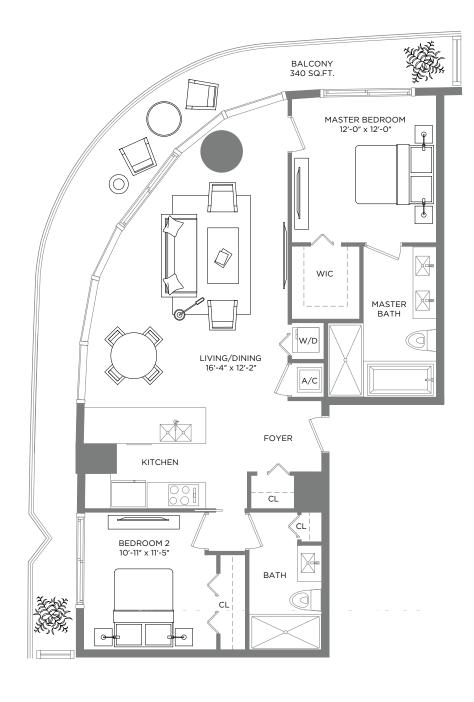
3 BEDROOMS / 4 BATHS + DEN

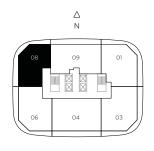
A/C INTERIOR AREA 1,912 SQ.FT. / 177.63 SQ.M. TERRACE AREA 260 SQ.FT. / 24.15 SQ.M. TOTAL RESIDENCE 2,172 SQ.FT. / 201.78 SQ.M.

Each purchaser is advised that there are various methods for calculating the square footage of a Unit, and that depending on the method of calculation, the quoted square footage of a Unit in advertising materials may vary from the square footage of a Unit as stated or described in the Prospectus and the Declaration. The dimensions of the Unit in advertising materials may vary from the square footage of a Unit as stated or described in the Prospectus and the Declaration in the vary from the dimensions that would be determined by using the description and definition of the "Unit" set furth in the Prospectus and the Declaration in Eact vary from the dimensions that would be determined by using the description and definition of the "Unit" set furth in the Prospectus and the Declaration is for your reference, the area of the Unit, determined in accordance with Unit boundaries as defined in the Prospectus and the Declaration is less than the square footage of a Unit as stated or described in the Prospectus and the Declaration is the Compliance of the Unit of the U

^{**} Terrace configurations vary from floor to floor and may include cut-outs. For an accurate depiction of the terrace configuration, see Exhibit "2" to the Declaration.







2 BEDROOMS / 2 BATHS

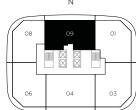
A/C INTERIOR AREA 1,147 SQ.FT. / 106.55 SQ.M. TERRACE AREA 340 SQ.FT. / 31.58 SQ.M. TOTAL RESIDENCE 1,487 SQ.FT. / 138.13 SQ.M.

^{**} Terrace configurations vary from floor to floor and may include cut-outs. For an accurate depiction of the terrace configuration, see Exhibit "2" to the Declaration.





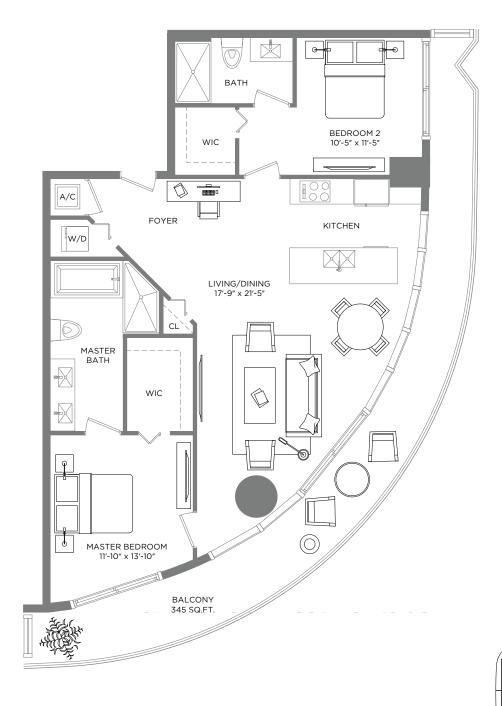
3 BEDROOMS / 3 1/2 BATHS



A/C INTERIOR AREA 1,708 SQ.FT. / 158.67 SQ.M. TERRACE AREA 252 SQ.FT. / 23.41 SQ.M. TOTAL RESIDENCE 1,960 SQ.FT. / 182.08 SQ.M.

^{**} Terrace configurations vary from floor to floor and may include cut-outs. For an accurate depiction of the terrace configuration, see Exhibit "2" to the Declaration.







2 BEDROOMS / 2 BATHS

A/C INTERIOR AREA 1,200 SQ.FT. / 111.48 SQ.M. TERRACE AREA 345 SQ.FT. / 32.05 SQ.M. TOTAL RESIDENCE 1,545 SQ.FT. / 143.53 SQ.M.

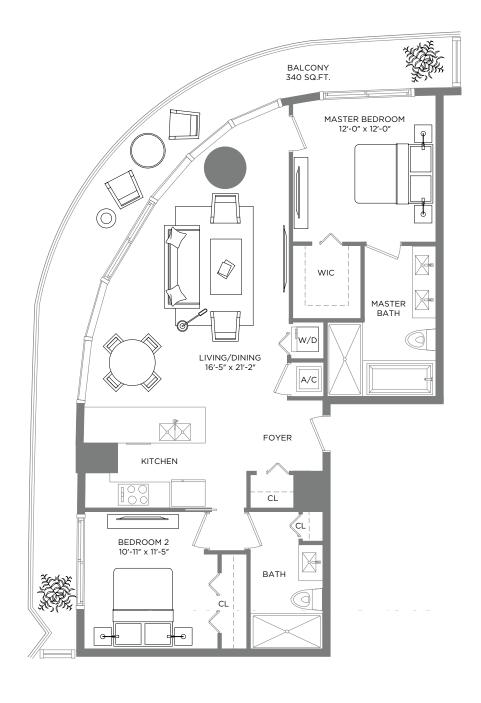
Each purchaser is advised that there are various methods for calculating the square footage of a Unit, and that depending on the method of calculation, the quoted square footage of a Unit in advertising materials may vary from the square footage of a Unit as stated or described in the Prospectus and the Declaration. The dimensions of the Unit in advertising materials may vary from the square footage of a Unit as stated or described in the Prospectus and the Declaration in the vary from the dimensions that would be determined by using the description and definition of the "Unit" set furth in the Prospectus and the Declaration in Eact vary from the dimensions that would be determined by using the description and definition of the "Unit" set furth in the Prospectus and the Declaration is for your reference, the area of the Unit, determined in accordance with Unit boundaries as defined in the Prospectus and the Declaration is less than the square footage of a Unit as stated or described in the Prospectus and the Declaration is the Compliance of the Unit of the U

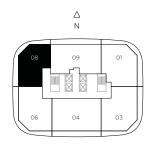
Δ N

09

^{**} Terrace configurations vary from floor to floor and may include cut-outs. For an accurate depiction of the terrace configuration, see Exhibit "2" to the Declaration.







2 BEDROOMS / 2 BATHS

A/C INTERIOR AREA 1,130 SQ.FT. / 104.98 SQ.M. TERRACE AREA 340 SQ.FT. / 31.58 SQ.M. TOTAL RESIDENCE 1,470 SQ.FT. / 136.56 SQ.M.

Each purchaser is advised that there are various methods for calculating the square footage of a Unit, and that depending on the method of calculation, the quoted square footage of a Unit in advertising materials may vary from the square footage of a Unit as stated or described in the Prospectus and the Declaration. The dimensions of the Unit in advertising materials may vary from the square footage of a Unit as stated or described in the Prospectus and the Declaration in the vary from the dimensions that would be determined by using the description and definition of the "Unit" set furth in the Prospectus and the Declaration in Eact vary from the dimensions that would be determined by using the description and definition of the "Unit" set furth in the Prospectus and the Declaration is for your reference, the area of the Unit, determined in accordance with Unit boundaries as defined in the Prospectus and the Declaration is less than the square footage of a Unit as stated or described in the Prospectus and the Declaration is the Compliance of the Unit of the U

^{**} Terrace configurations vary from floor to floor and may include cut-outs. For an accurate depiction of the terrace configuration, see Exhibit "2" to the Declaration.

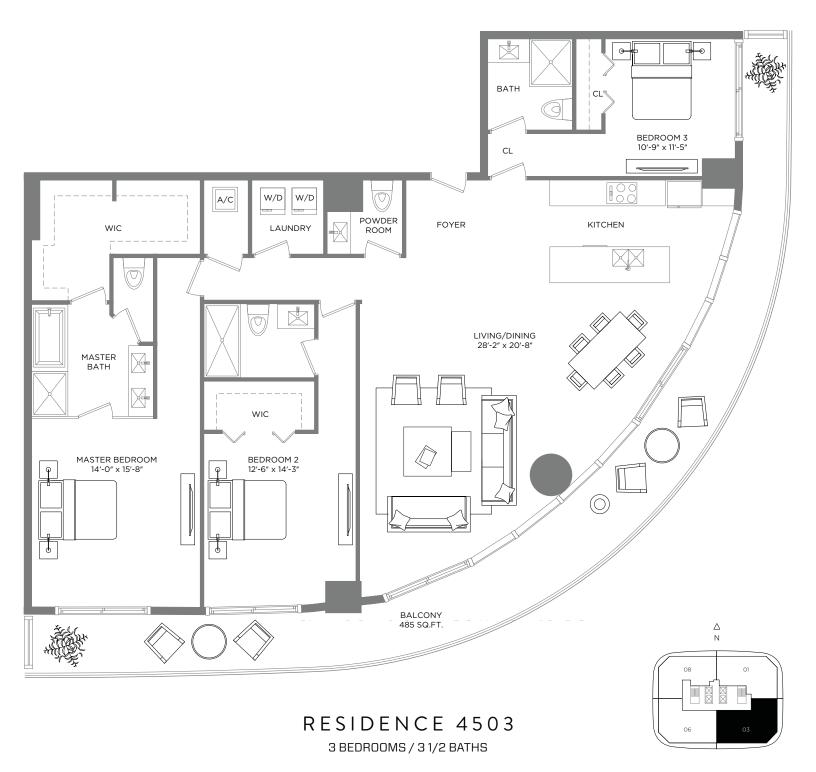




A/C INTERIOR AREA 2,388 SQ.FT. / 221.85 SQ.M. TERRACE AREA 486 SQ.FT. / 45.15 SQ.M. TOTAL RESIDENCE 2,874 SQ.FT. / 267 SQ.M.

^{**} Terrace configurations vary from floor to floor and may include cut-outs. For an accurate depiction of the terrace configuration, see Exhibit "2" to the Declaration.





A/C INTERIOR AREA 2,093 SQ.FT. / 194.44 SQ.M. TERRACE AREA 485 SQ.FT. / 45.05 SQ.M. TOTAL RESIDENCE 2,578 SQ.FT. / 239.49 SQ.M.

^{**} Terrace configurations vary from floor to floor and may include cut-outs. For an accurate depiction of the terrace configuration, see Exhibit "2" to the Declaration.



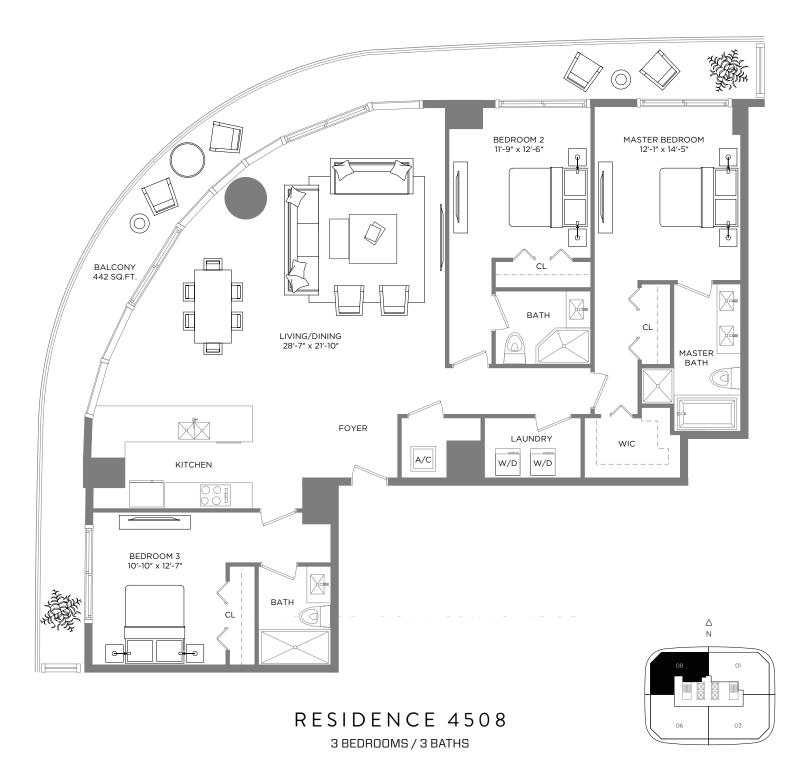


A/C INTERIOR AREA 2,366 SQ.FT. / 219.80 SQ.M. TERRACE AREA 471 SQ.FT. / 43.75 SQ.M. TOTAL RESIDENCE 2,837 SQ.FT. / 263.55 SQ.M.

4 BEDROOMS / 4 BATHS

^{**} Terrace configurations vary from floor to floor and may include cut-outs. For an accurate depiction of the terrace configuration, see Exhibit "2" to the Declaration.





A/C INTERIOR AREA 1,902 SQ.FT. / 176.70 SQ.M. TERRACE AREA 442 SQ.FT. / 41.06 SQ.M. TOTAL RESIDENCE 2,344 SQ.FT. / 217.76 SQ.M.

^{**} Terrace configurations vary from floor to floor and may include cut-outs. For an accurate depiction of the terrace configuration, see Exhibit "2" to the Declaration.





A/C INTERIOR AREA 2,021 SQ.FT. / 187.75 SQ.M. TERRACE AREA 455 SQ.FT. / 42.27 SQ.M. TOTAL RESIDENCE 2,476 SQ.FT. / 230.02 SQ.M.

^{**} Terrace configurations vary from floor to floor and may include cut-outs. For an accurate depiction of the terrace configuration, see Exhibit "2" to the Declaration.





A/C INTERIOR AREA 1,821 SQ.FT. / 169.17 SQ.M. TERRACE AREA 445 SQ.FT. / 41.34 SQ.M. TOTAL RESIDENCE 2,266 SQ.FT. / 210.51 SQ.M.

^{**} Terrace configurations vary from floor to floor and may include cut-outs. For an accurate depiction of the terrace configuration, see Exhibit "2" to the Declaration.